

Market Movement from 29th Jun 2020 to 04th Jul 2020

- On Tuesday, USDA released the Acreage Report, which is meant to reflect what producers actually planted this year the report was a shocker for the cotton market. In most years, the Acreage and Prospective Plantings Reports have little variation. Whereas this year the Prospective Plantings was anticipated 13.70 million cotton acres, whereas the Acreage Report reported only 12.19 million acres of planting, 11% drop. Publicized analyst estimates had not gone lower than 12.5 million acres, and the average was 13.2 Million Acres. Needless to say, the lower plantings implied a sharp drop in US production potential, which ignited this week's rally. NY future December gained 345 points W/W or above 5%.
- U.S. Export sales were mainly dominated by China. Shipment was also good but not enough to meet the USDA export target.
- Indian physical market follows NY rally but because of weight of domestic arrival and higher stock it was not able to sustain. Gujcot spot rate touched nearly 33,000 range.
- Strong rally in NY has put Indian basis more negative. But strong rupee has compensated some of the spread and Indian basis remain negative to NY December.
- Despite attractive basis Indian export is very slow.
- CCI try to give attractive offers, but still they were able to sell very negligible quantity.
- Gujcot spot rate remained between 32,800 to 33,000.
- All India cotton sowing till 02nd of Jul was 91.673 lakh hectares against 45.850 lakh hectares last year on the same time.
- Gujarat Cotton sowing reached to 15,71,900 hectares.
- All India daily arrivals remained 60,000 bales.
- Daily arrivals in Gujarat was between 22,000 to 25,000 bales.
- Indian rupee remained strong between 74.63 to 75.59 against USD compared to last week.



GUJCOT TRADE ASSOCIATIONWEEKLY REPORT04-JUL-2020

Gujarat District wise Cotton Sowing

North Gujarat1,238Jamnagar1,909North Gujarat1,238Jamnagar514Banarsakantha291Porbandar39Patan199Junagadh341Mehsana303Amreli3,234Sabarkantha227Bhavnagar2,095Gandhinagar173Morbi1,155Aravali45Botad1,332Middle Gujarat1,259Devbhumi Dwarka38Anand15South Gujarat476Kheda95Surat8Panchmahal36Narmada230	Kutch	434	Saurashtra	12,312
North Gujarat1,238Jamnagar514Banarsakantha291Porbandar39Patan199Junagadh341Mehsana303Amreli3,234Sabarkantha227Bhavnagar2,095Gandhinagar173Morbi1,155Aravali45Botad1,332Middle Gujarat1,259Devbhumi Dwarka38Ahmedabad21938Anand15South Gujarat476Kheda95Surat8Panchmahal36Narmada230Dahod1Bharuch221Vadodara337Dang0Mahisagar10Navsari0TOTALTapi16	Kutch	434	Surendranagar	1,532
Banarsakantha291Porbandar39Patan199Junagadh341Mehsana303Amreli3,234Sabarkantha227Bhavnagar2,095Gandhinagar173Morbi1,155Aravali45Botad1,332Gir Somnath124Middle Gujarat1,259Devbhumi DwarkaAnand15South Gujarat476Kheda95Surat8Panchmahal36Narmada230Dahod1Bharuch221Vadodara337Dang0Mahisagar10Navsari0Chota Udaipur546Valsad0TOTAL15,71916			Rajkot	1,909
Patan199Junagadh341Mehsana303Amreli3,234Sabarkantha227Bhavnagar2,095Gandhinagar173Morbi1,155Aravali45Botad1,332Middle Gujarat1,259Devbhumi Dwarka38Ahmedabad219476Kheda95Surat48Panchmahal36Narmada230Dahod1Bharuch221Vadodara337Dang0Mahisagar10Navsari0Chota Udaipur546Valsad0TOTAL15,719	North Gujarat	1,238	Jamnagar	514
Mehsana303Amreli3,234Sabarkantha227Bhavnagar2,095Gandhinagar173Morbi1,155Aravali45Botad1,332Gir Somnath124Middle Gujarat1,259Devbhumi DwarkaAhmedabad2191000Anand15South GujaratKheda95SuratPanchmahal36NarmadaDahod1BharuchVadodara337DangMahisagar10NavsariChota Udaipur546ValsadTOTAL15,719	Banarsakantha	291	Porbandar	39
Sabarkantha227Bhavnagar2,095Gandhinagar173Morbi1,155Aravali45Botad1,332Aravali45Botad1,232Middle Gujarat1,259Devbhumi Dwarka38Ahmedabad219476Anand15South Gujarat476Kheda95Surat88Panchmahal36Narmada230Dahod1Bharuch221Vadodara337Dang0Mahisagar10Navsari0Chota Udaipur546Valsad0TOTAL15,719	Patan	199	Junagadh	341
Gandhinagar173Morbi1,155Aravali45Botad1,332Aravali45Botad1,332Gir Somnath124Middle Gujarat1,259Devbhumi Dwarka38Ahmedabad219476Anand15South Gujarat476Kheda95Surat88Panchmahal36Narmada230Dahod1Bharuch221Vadodara337Dang0Mahisagar10Navsari0Chota Udaipur546Valsad0TOTAL15,719	Mehsana	303	Amreli	3,234
Aravali45Botad1,332Gir Somnath124Middle Gujarat1,259Devbhumi Dwarka38Ahmedabad219Anand15South Gujarat476Kheda95Surat88Panchmahal36Narmada230Dahod1Bharuch221Vadodara337Dang0Mahisagar10Navsari0Chota Udaipur546Valsad0TOTAL15,719	Sabarkantha	227	Bhavnagar	2,095
Gir Somnath124Middle Gujarat1,259Devbhumi Dwarka38Ahmedabad219Anand15South Gujarat476Kheda95Surat8Panchmahal36Narmada230Dahod1Bharuch221Vadodara337Dang0Mahisagar10Navsari0Chota Udaipur546Valsad0TOTAL15,719	Gandhinagar	173	Morbi	1,155
Middle Gujarat1,259Devbhumi Dwarka38Ahmedabad219Anand15South Gujarat476Kheda95Surat8Panchmahal36Narmada230Dahod1Bharuch221Vadodara337Dang0Mahisagar10Navsari0Chota Udaipur546Valsad0TOTAL15,719	Aravali	45	Botad	1,332
Ahmedabad219Anand15South Gujarat476Kheda95Surat8Panchmahal36Narmada230Dahod1Bharuch221Vadodara337Dang0Mahisagar10Navsari0Chota Udaipur546Valsad0TOTAL			Gir Somnath	124
Anand15South Gujarat476Kheda95Surat8Panchmahal36Narmada230Dahod1Bharuch221Vadodara337Dang0Mahisagar10Navsari0Chota Udaipur546Valsad0TOTAL	Middle Gujarat	1,259	Devbhumi Dwarka	38
Kheda95Surat8Panchmahal36Narmada230Dahod1Bharuch221Vadodara337Dang0Mahisagar10Navsari0Chota Udaipur546Valsad0TOTAL	Ahmedabad	219		
Panchmahal36Narmada230Dahod1Bharuch221Vadodara337Dang0Mahisagar10Navsari0Chota Udaipur546Valsad0TOTAL15,719	Anand	15	South Gujarat	476
Dahod1Bharuch221Vadodara337Dang0Mahisagar10Navsari0Chota Udaipur546Valsad0TOTAL15,719	Kheda	95	Surat	8
Vadodara337DangOMahisagar10NavsariOChota Udaipur546ValsadOTotalTapi15,719	Panchmahal	36	Narmada	230
Mahisagar10Navsari0Chota Udaipur546Valsad0TapiTapi1615,719	Dahod	1	Bharuch	221
Chota Udaipur 546 Valsad 00 Tapi 16 TOTAL 15,719	Vadodara	337	Dang	O
Tapi 16 TOTAL 15,719	Mahisagar	10	Navsari	C
TOTAL 15,719	Chota Udaipur	546	Valsad	0
			Тарі	16
TOTAL (Last Year) 14,352	TOTAL			15,719
	TOTAL (Last Year)			14,352



GUJCOT TRADE ASSOCIATIONWEEKLY REPORT04-JUL-2020

All India Cotton Sowing

	All India (Cotton Sowing	B	
	As on	02-07-2020		
CTATE		(Area in Lakh	Hectare)	
STATE	2020-2021	2019-2020	Cha	inge
Punjab	5.010	4.020	0.990	24.63%
Haryana	7.370	6.760	0.610	9.02%
Rajasthan	6.278	3.450	2.828	81.97%
North India	18.658	14.230	4.428	31.12%
Gujarat	15.718	14.352	1.366	9.52%
Maharashtra	33.079	4.565	28.514	624.62%
Madhya Pradesh	5.400	3.010	2.390	79.40%
Central India	54.197	21.927	32.270	147.17%
Telangana	15.395	7.895	7.500	95.00%
Andra Pradesh	0.901	0.430	0.471	109.53%
Karnataka	2.036	0.660	1.376	208.48%
Tamil Nadu	0.049	0.031	0.018	58.06%
South Zone	18.381	9.016	9.365	103.87%
Orissa	0.437	0.406	0.031	7.64%
Others	0.000	0.271	-0.271	-100.00%
All India	91.673	45.850	45.823	99.94%



GUJCOT TRADE ASSOCIATION WEEKLY REPORT 04-JUL-2020

Global

US Weekly Export Sales

- Net UPLAND sales of 67,300 RB for 2019-2020 were down 35 percent from the previous week and 54 percent from the prior 4-week average. Increases primarily for Vietnam (50,200 RB, including 1,800 RB switched from China and 500 RB switched from South Korea), China (15,700 RB, including decreases of 26,500 RB), Bangladesh (4,100 RB, including decreases of 100 RB), Indonesia (3,300 RB, including 300 RB switched from Japan), and Taiwan (1,000 RB), were offset by reductions primarily for Pakistan (5,100 RB), South Korea (500 RB), Mexico (500 RB), Japan (400 RB), and Thailand (400 RB).
- For 2020-2021, net UPLAND sales of 2,46,200 RB reported for China (2,46,500 RB) and Japan (100 RB), were offset by reductions for Mexico (400 RB).

25-Jun-2020	
ar 2019-20	
1,02,500	
35,200	
67,300	
4,700	
0	
4,700	
1,07,200	
35,200	
72,000	
ents	
2,77,000	
4,400	
2,81,400	
ar 2020-21	
2,46,200	
0	
2,46,200	

- UPLAND Exports of 2,77,000 RB were down 12 percent from the previous week and 7 percent from the prior 4-week average. Exports were primarily to China (105,300 RB), Vietnam (50,600 RB), Turkey (45,000 RB), Pakistan (27,600 RB), and Bangladesh (21,200 RB).
- Net sales of PIMA totaling 4,700 RB were up 12 percent from the previous week and 44 percent from the prior 4-week average. Increases were primarily for India (2,600 RB), Turkey (400 RB), Pakistan (400 RB), Honduras (300 RB), and El Salvador (300 RB).
- PIMA Exports of 4,400 RB were down 54 percent from the previous week and 45 percent from the prior 4-week average. The destinations were primarily to India (2,000 RB), Turkey (700 RB), Japan (500 RB, including 100 RB late see below), Thailand (400 RB), and Bangladesh (300 RB).



WEEKLY REPORT 04-JUL-2020

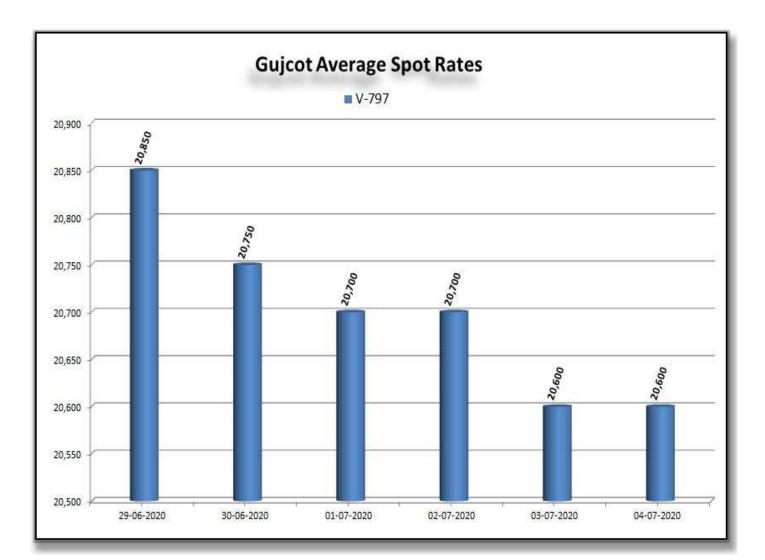
	Gujarat Spot Rate Weekly Changes								
	Staple	Mic.			Change	Change (in Per.)			
Variety	Variety Length		27-06-2020	04-07-2020	w/w	w/w			
Shankar 6	29 mm	3.8	32,950	33,000	50	0.15%			
Shankar 6	28.5 mm	3.7	32,450	32,300	-150	-0.46%			
V-797	13 % Tras	h	21,050	20,600	-450	-2.18%			
MCX Spot Rate			15,820	15,760	-60	-0.38%			
USD-INR Exchar	ige		75.64	74.63	-1.01	-1.35%			

	Average Rate of Last week						
Mariat			Price	Range			
Variety	Staple Length	Mic.	Low	High	Average Of 6 Days		
Shankar 6	29	3.8	32,800	33,000	32,917		
Shankar 6	28.5	3.7	32,300	32,400	32,342		
Shankar 6	28	3.6	No Quote	No Quote	No Quote		
Shankar 6	27	3.2	No Quote	No Quote	No Quote		
Shankar 6	26	3.0	No Quote	No Quote	No Quote		
V-797	13% Trash		20,600	20,850	20,700		
м	CX Spot Rate		15,690	15,810	15,760		
USD	USD Exchange Rate			75.59	75.16		

	Rate of Last Week							
Date	29 3.8	28.5 3.7	V-797	MCX Spot Rate	USD-INR Exchange			
29-06-2020	32,850	32,300	20,850	15,790	75.58			
30-06-2020	32,800	32,300	20,750	15,690	75.50			
01-07-2020	32,900	32,350	20,700	15,750	75.59			
02-07-2020	32,950	32,400	20,700	15,810	75.01			
03-07-2020	33,000	32,400	20,600	15,760	74.63			
04-07-2020	33,000	32,300	20,600	15,760	74.63			



Gujcot Average Spot Rates 29 3.8 28.5 3.7 33,000 33,100 33,000 32,950 33,000 32,900 32,850 32,900 32,800 32,800 32,700 32,600 32,500 32,400 32,400 32,350 32,400 32,300 32,300 32,300 32,300 32,200 32,100 32,000 29-06-2020 30-06-2020 01-07-2020 02-07-2020 03-07-2020 04-07-2020

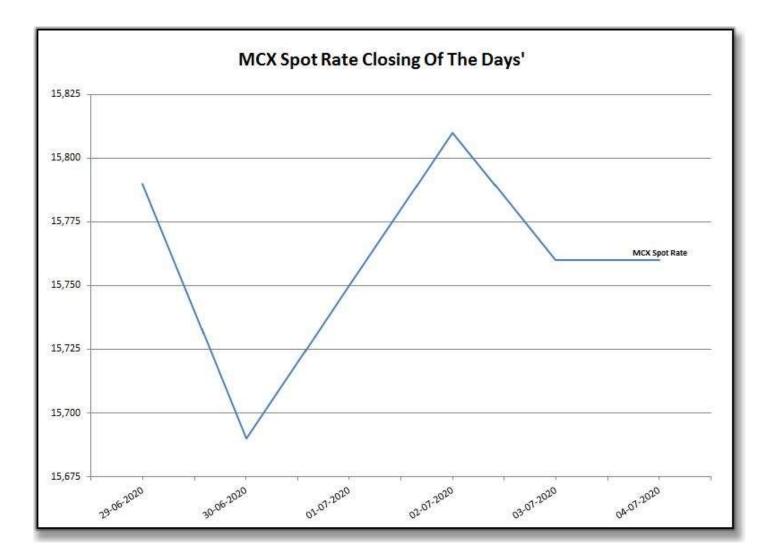


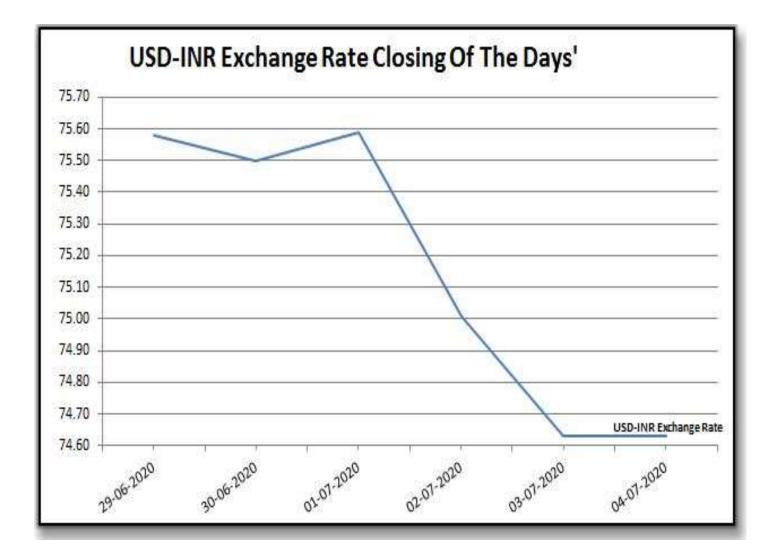


GUJCOT TRADE ASSOCIATION

WEEKLY REPORT

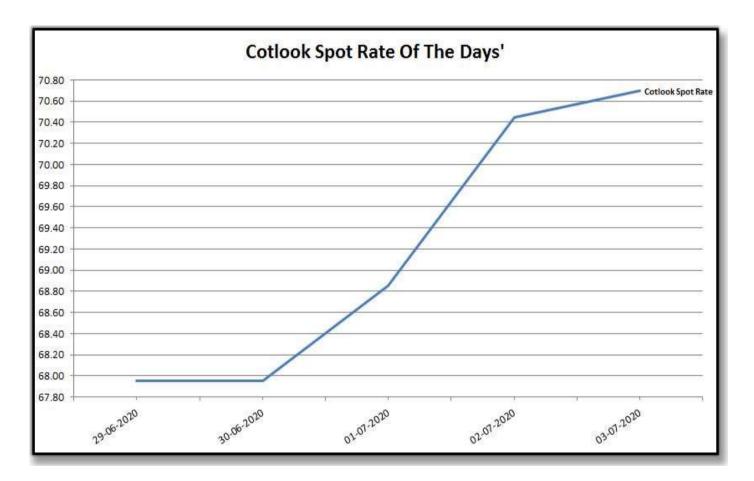
04-JUL-2020

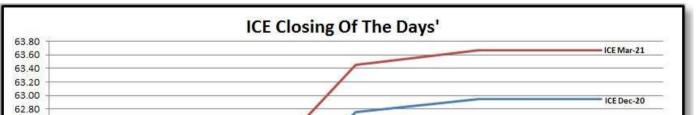


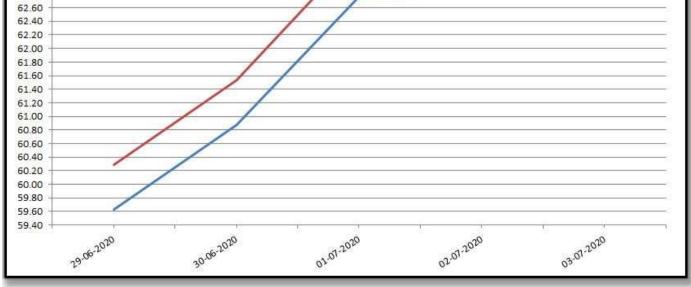


Sujaral

	Foreign Indices							
Dete	Cotlook	ICI	E					
Date	Spot Rate	Dec-20	Mar-21					
29-06-2020	67.95	59.63	60.29					
30-06-2020	67.95	60.88	61.54					
01-07-2020	68.85	62.76	63.45					
02-07-2020	70.45	62.95	63.67					
03-07-2020	70.70	62.95	63.67					





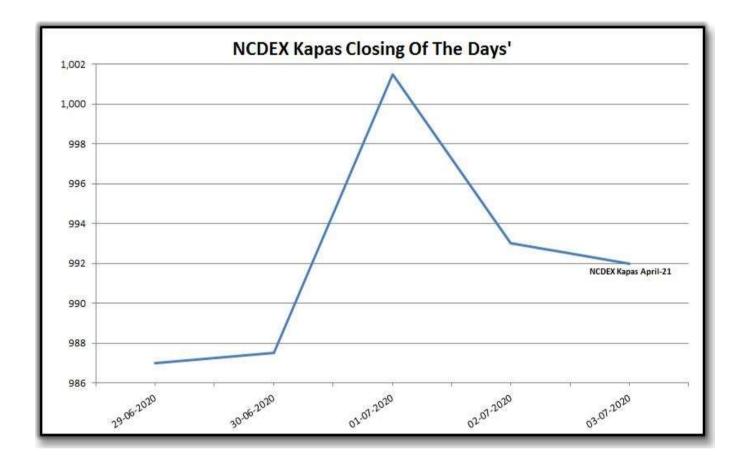


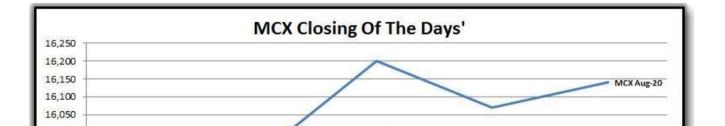
www.gujcot.com

Sujaral

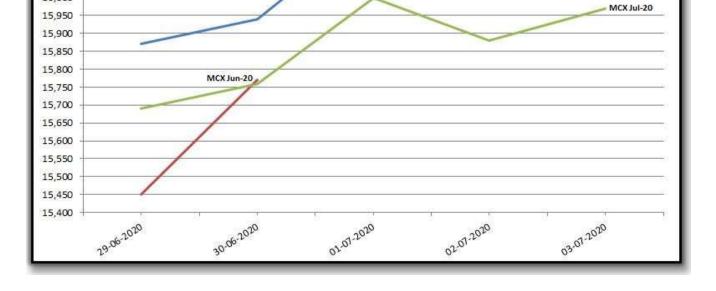
16,000

Indian Indices						
Data	NCDEX Kapas		МСХ			
Date	30-Apr-2021	Jun-20	Jul-20	Aug-20		
29-06-2020	987.00	15,450	15,690	15,870		
30-06-2020	987.50	15,770	15,760	15,940		
01-07-2020	1001.50		16,000	16,200		
02-07-2020	993.00		15,880	16,070		
03-07-2020	992.00		15,970	16,140		





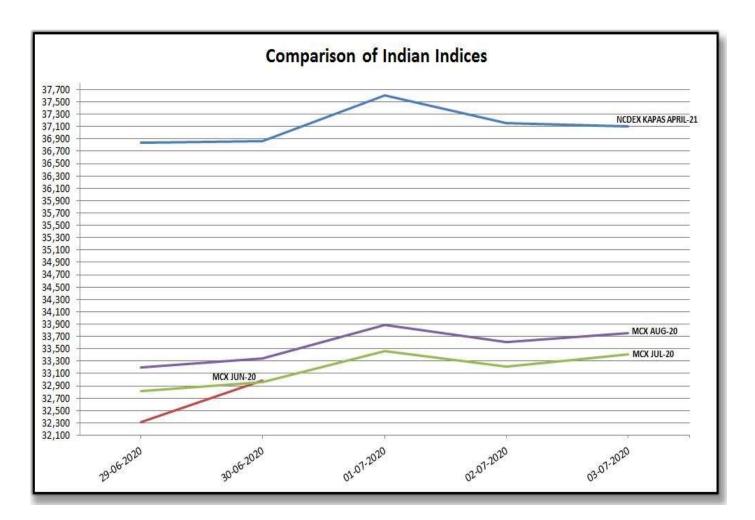
www.gujcot.com





	Indian Indi	ces in Candy I	Rate	
Data	NCDEX Kapas		МСХ	
Date	April	Jun-20	Jul-20	Aug-20
29-06-2020	36,841	32,317	32,819	33,195
30-06-2020	36,867	32,986	32,965	33,342
01-07-2020	37,599		33,467	33,886
02-07-2020	37,155		33,216	33,614
03-07-2020	37,103		33,404	33,760

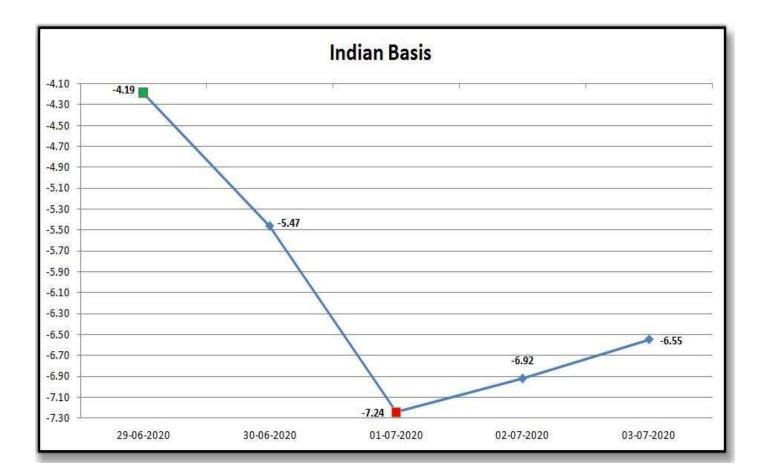
Remark :- For NCDEX Kapas we have taken seed rate 500/20 Kg to convert in Candy.





GUJCOT TRADE ASSOCIATION WEEKLY REPORT 04-JUL-2020

	Indian Basis							
DATE	29 MM	USD-INR	CENTS/LB	ICE DEC	BASIS			
29-06-2020	32,850	75.58	55.44	59.63	-4.19			
30-06-2020	32,800	75.50	55.41	60.88	-5.47			
01-07-2020	32,900	75.59	55.52	62.76	-7.24			
02-07-2020	32,950	75.01	56.03	62.95	-6.92			
03-07-2020	33,000	74.63	56.40	62.95	-6.55			





WEEKLY REPORT 04-JUL-2020

IN THE WEEK AHEAD

- *Delayed-Monday, July 6th at 2:30 p.m. Central Commitments of Traders
- Monday at 3:00 p.m. Central Crop Progress Report
- Thursday at 7:30 a.m. Central Export Sales Report
- Thursday at 2:30 p.m. Central Cotton-On-Call

One stop solution for all cotton related reports and information.

Visit <u>https://www.gujcot.com</u>. It's updated every day in real time.

You can view

- Gujarat Daily Spot Rate at 5:30 pm and Historical Data
- Gujarat Latest Pressing Report and Historical Data
- Daily Weather Report
- Cotton Advisory Board Balance sheet and Area, Production, Yield reports from cotton season 1991-1992 to 2017-2018 estimate available from Menu->Reports
- All Historical Gujcot Weekly Reports Menu->Reports
- All India Cotton Sowing data
- Gujarat Cotton Sowing District wise Report
- US Export Sales Report
- US Crop Progress Report
- China Cotton Auction Update
- International Cotton Indices and Spot Rates.
- USDA WASDE Report
- ICE Cotton On Call Report
- And All other National & International reports and upcoming events

Report Sponsors:

Click on Sponsor's Logo to visit Sponsor's Website







Report prepared by

Kalpesh Patel

Manager

Gujcot Trade Association